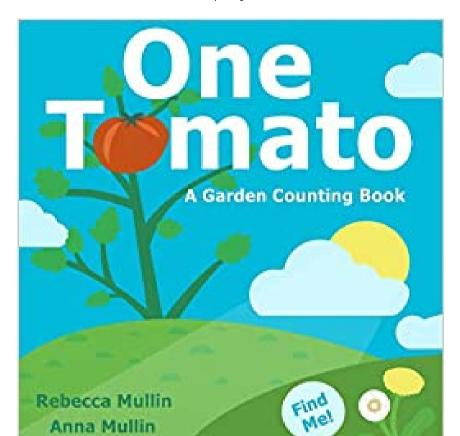
Activity Kit

Count your way through the *One Tomato* garden with these playful activities!



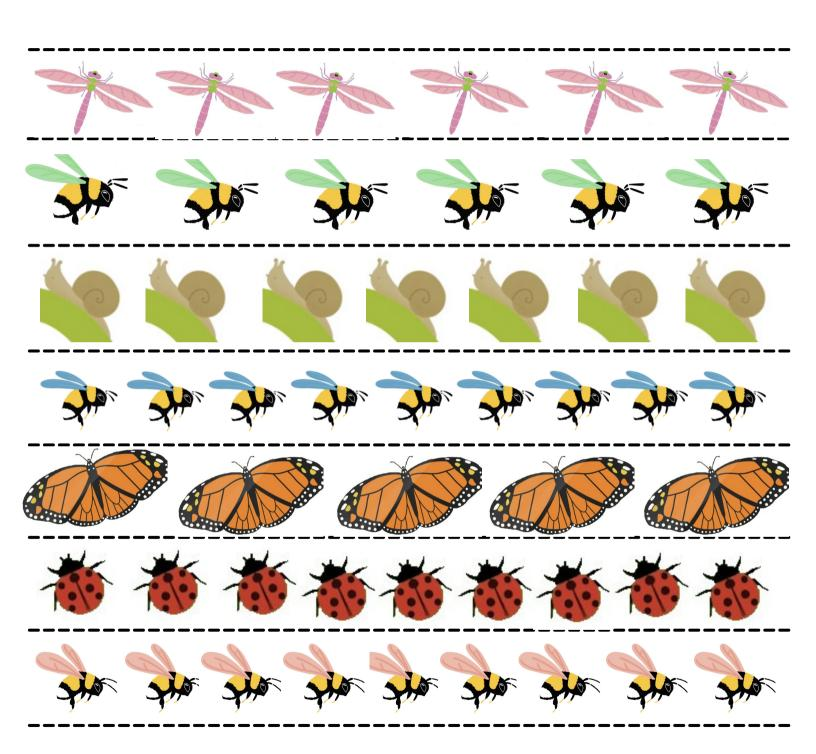


One Tomato makes learning fun with a colorful walk through the garden! Watch for the sneaky yellow dandelion while counting the vegetables one to ten. Ants, moles, bees, and other garden dwellers join in the fun. Read One Tomato aloud then explore these fun activities.



Making Paper Chains

Cut paper along the dotted lines. Staple or glue the strip of paper to make a loop. Insert the next strip through loop and fasten. Continue process for an endless chain!



One Tomato Activity Kit

Imagine and Draw!

Draw your harvest in the One Tomato wheelbarrow




One Tomato Activity Kit



Plan your own garden in the boxes below. Cut out the images on the next page or draw your own.


Can you plant your garden in a pattern?



One Tomato Activity Kit

My Garden Plan


Cut along dotted lines.



One Tomato Activity Kit

One Tomato Dice Game

Cut and assemble the dice and game pieces on the next page. Roll the dice and count the number of squares to move your game piece. The player who reaches the One Tomato wheelbarrow first wins!



One Tomato Activity Kit

To assemble the dice, cut along the dotted lines. Fold along the solid black lines until you have a cube shape. Use clear tape to fasten the edges together. Cut out bees to use as your place marker.

One Tomato \$8.99 (ISBN 978-1-947141-59-9) Rubber Ducky Press, distributed by Cardinal Publishers Group 800-296-0481 Available wherever books are sold. Written by Rebecca Mullin. Illustrations copyright 2021 by Anna Mullin.

All rights reserved. This page may be photocopied for free distribution.

One Tomato Activity Kit

Does it Grow?


Circle everything on this page that you find growing in the One Tomato garden..



One Tomato Activity Kit

My Garden Matching Game

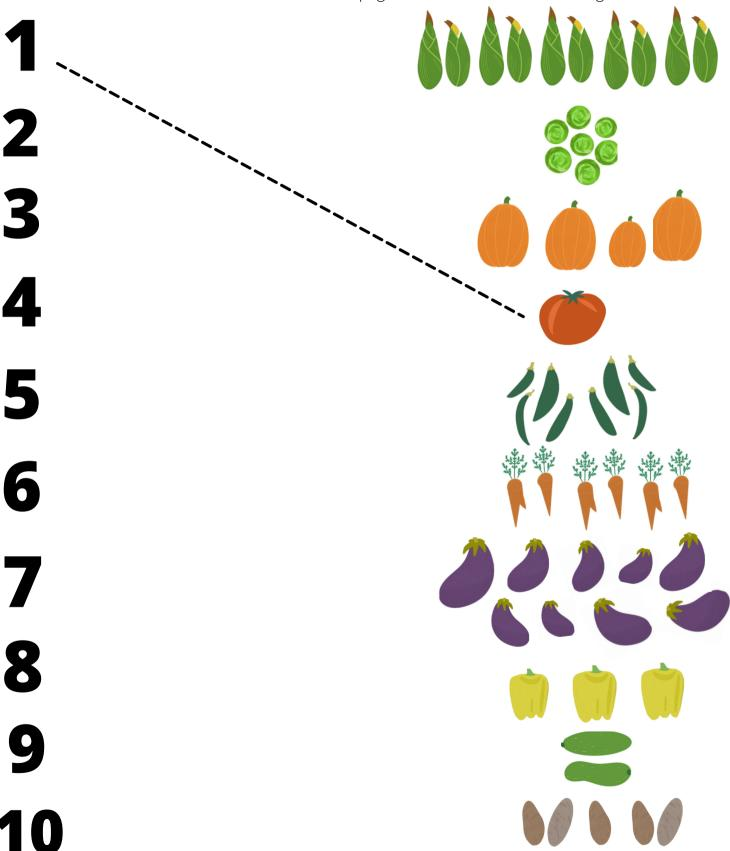
Print this page on card stock using a color printer. Cut the cards on the dotted lines. To play: Shuffle the cards and place face down. Take turns turning over two cards at a time. If the images on the two cards match keep the cards and take another turn! If the images do not match return the cards face-down where they came from, and the next player takes a turn. The player with the most cards wins the game!



One Tomato Activity Kit

One Tomato Counting Game

Match the number on the left side of the page to the correct number of vegetables.



One Tomato Activity Kit